

KAUAI STATISTICS JANUARY 2016

JANUAR	\checkmark			\bigcirc		JAN 2016 Closed Sales	JAN 2015 Closed Sales	JAN 2016 Median Price	JAN 2015 Median Price
	1				SINGLE FAMILY HOMES				
					Waimea	1	2	\$350,000	\$432,500
	l	SINGLE FAMILY	CONDOMINIUMS	VACANT LAND	Koloa	7	7	\$502,000	\$470,000
	2016		¢405 000 4	6440.000	Lihue	1	2	\$415,000	\$497,500
		\$605,000 🔺	\$485,000 🔺	\$410,000 🔺	Kawaihau	13	11	\$490,000	\$480,000
SALES PRICE	2015	\$497,000	\$430,000	\$275,250	Hanalei	8	11	\$923,500	\$860,000
							С	ONDOM	INIUMS
CLOSED	2016	30 🔻	35	8 🔺	Waimea	0	0	\$-	\$-
		30 	JJ		Koloa	13	5	\$773,908	\$560,000
SALES	2015	33	26	6	Lihue	12	7	\$261,000	\$260,700
					Kawaihau	3	4	\$394,950	\$452,500
ACTIVE	2016	42 V	47 🔻	22 🗸	Hanalei	7	10	\$470,000	\$442,500
LISTINGS		74		25				VACAN	T LAND
	2015	74	55	25	Waimea	0	1	\$-	\$50,000
					Koloa	1	2	\$400,000	\$595,000
VOLUME SALES	2016	\$23,724,102	\$18,988,689 🔺	\$12,676,500 🔺	Lihue	0	0	\$-	\$-
	ALES 2015 \$22,271,350 \$11,101	\$11,101,107	\$2,030,500	Kawaihau	3	3	\$383,000	\$210,500	
	1013	<i>YEE,E,</i> 1,000	Ŷ±±,±0±,±07	ŞE,000,000	Hanalei	4	0	\$1,635,000	\$-

All information taken from Kauai Board of Realtors & Hawaii Information Services. MLS Sales Data information shown herein, while not guaranteed, is derived from sources deemed reliable. Old Republic Title is providing this information as a free customer service and makes no warranties or representations as to its accuracy.

4-356 Kuhio Highway, Suite #140, Kapa'a, HI 96746 | Phone 821-6808 | Fax (866) 749-0445 **APAA**



Preston Brede Escrow Officer Escrow Officer PBrede@ortc.com



Rochelle Keoho **Escrow Officer** RLow@ortc.com RKeoho@ortc.com TCole@ortc.com

Twanda Mele Cole

AO

KOL

3417 Poipu Road, Suite #109, Koloa, HI 96756 | Phone 742-1494 | Fax (866) 749-0445









Cell 808-212-4086

Wade Asuncion WAsuncion@ortc.com

Bea Jeal VP, Kauai Manager, **Escrow Officer** Escrow Officer KWallis@ortc.com

CValdez@ortc.com

TANT

T A 3 T

LEAH RAGSAC Account Executive LRagsac@ortc.com



***** * OLD REPUBLIC TITLE *****

Waimea

Koloa

YEAR-TO-DATE DATA Comparing 01/01/2015 thru 1/31/15 with 01/01/2016 thru 1/31/2016

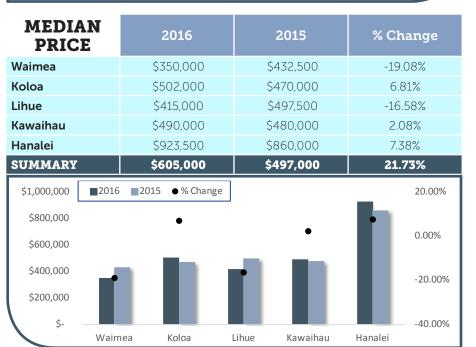




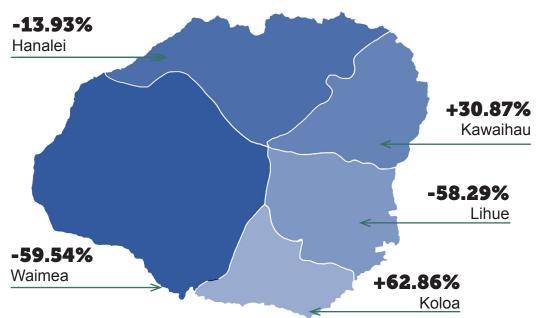
Lihue

Kawaihau

Hanalei



SALES VOLUME	2016	2015	% Change	
Waimea	\$350,000	\$865,000	-59.54%	
Koloa	\$6,270,000	\$3,850,000	62.86%	
Lihue	\$415,000	\$995,000	-58.29%	
Kawaihau	\$7,113,102	\$5,435,100	30.87%	
Hanalei	\$9,576,000	\$11,126,250	-13.93%	
SUMMARY	\$23,724,102	\$22,271,350	6.52%	



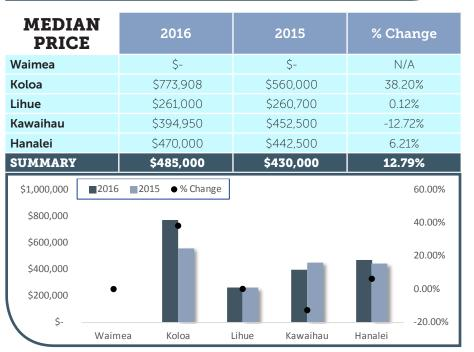
*All information taken from Kauai Board of Realtors & Hawaii Information Services. MLS Sales Data information shown herein, while not guaranteed, is derived from sources deemed reliable. Old Republic is providing this information as a free customer service and makes no warranties or representations as to its accuracy.

***** * OLD REPUBLIC TITLE ****

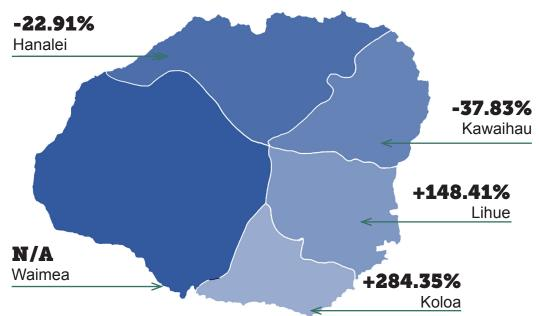
YEAR-TO-DATE DATA Comparing 01/01/2015 thru 1/31/15 with 01/01/2016 thru 1/31/2016







SALES VOLUME	2016	2015	% Change	
Waimea	\$-	\$-	N/A	
Koloa	\$10,025,732	\$2,608,507	284.35%	
Lihue	\$3,872,007	\$1,558,700	148.41%	
Kawaihau	\$1,059,950	\$1,705,000	-37.83%	
Hanalei	\$4,031,000	\$5,228,900	-22.91%	
SUMMARY	\$18,988,689	\$11,101,107	71.05%	

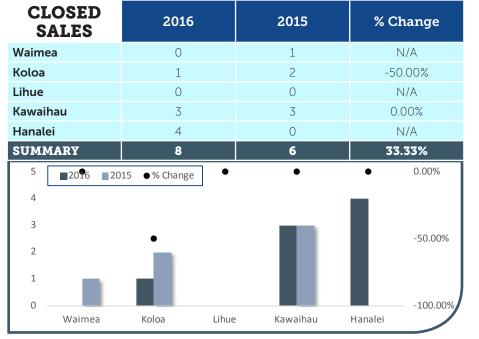


*All information taken from Kauai Board of Realtors & Hawaii Information Services. MLS Sales Data information shown herein, while not guaranteed, is derived from sources deemed reliable. Old Republic is providing this information as a free customer service and makes no warranties or representations as to its accuracy.

***** * OLD REPUBLIC TITLE *****

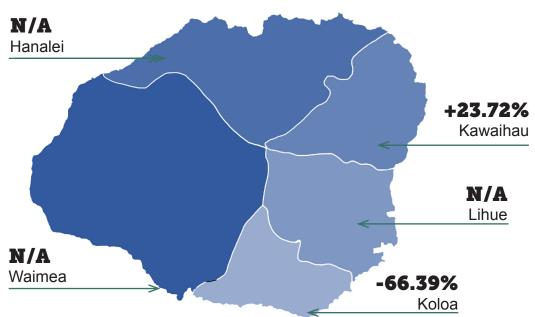
YEAR-TO-DATE DATA Comparing 01/01/2015 thru 1/31/15 with 01/01/2016 thru 1/31/2016





MEDIAN PRICE	2016	2015	% Change	
Waimea	\$-	\$50,000	N/A	
Koloa	\$400,000	\$595,000	-32.77%	
Lihue	\$-	\$-	N/A	
Kawaihau	\$383,000	\$210,500	81.95%	
Hanalei	\$1,635,000	\$-	N/A	
SUMMARY	\$410,000	\$275,250	48.96%	
\$2,000,000	16 ■ 2015 ● % Change		100.00%	
\$1,600,000		•	80.00%	
			60.00%	
\$1,200,000			40.00%	
\$800,000			20.00%	
¢400.000	•	•	• 0.00%	
\$400,000			-20.00%	
\$			-40.00%	
Wa	imea Koloa	Lihue Kawaihau	Hanalei	

SALES VOLUME	2016	2015	% Change	
Waimea	\$-	\$50,000	N/A	
Koloa	\$400,000	\$1,190,000	-66.39%	
Lihue	\$-	\$-	N/A	
Kawaihau	\$978,000	\$790,500	23.72%	
Hanalei	\$11,298,500	\$-	N/A	
SUMMARY	\$12,676,500	\$2,030,500	524.30%	



*All information taken from Kauai Board of Realtors & Hawaii Information Services. MLS Sales Data information shown herein, while not guaranteed, is derived from sources deemed reliable. Old Republic is providing this information as a free customer service and makes no warranties or representations as to its accuracy.